



One Stop Laboratory Solution ...

## HYDROGEN GAS GENERATOR

ATHENA TECHNOLOGY

### Why ATHENA

Provide one stop solution for customized hydrogen generating equipment and service

Rich experience in Hydrogen engineering and plant based equipment fabrication & supply.

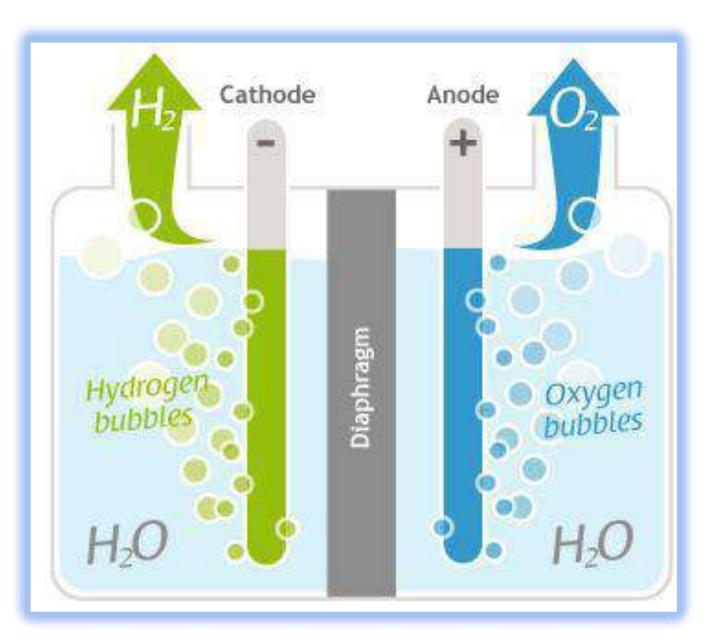
Experienced experts in H2 related field to learn and do customer demand analysis.

Professional team with expertise for overseas project management.

Experience with European and American Pioneer in Hydrogen Industry.

### Product Introduction

- Water H2O + Power = Hydrogen H2 (+ Oxygen O2)
- Working pressure (according to technology) Up to 10-20 bar
- Hydrogen production Up to 50Nm3/h
- Gas purity with purification system : 99.7%±0.2%
- (Water saturated)
- After purification Up to 99.999%



### Athena H2 Generator

#### **System Integration**

- H2 produces by Electrolysis Technology to produce UHP Hydrogen Gas from H2O

#### **High Reliability**

- High quality components
- Optimized design to ensure the excellent quality

#### **Cost Saving**

- Low operation cost 7 x 24 Continuously running

#### **Easy for Operation**

- Optimised structure,
- Compact design
- Plug and play

#### **Intelligent Control**

- Intelligent evacuation of unqualified Hydrogen to realize unattended

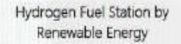
#### **Unique Material Selection**

- Adsorption canister uses astronautics sophisticated aluminum profile,

MODEL	(Nm3/h) H2 Capacity	(Nm3/h) O2 Capacity	H2 Purity	(A) Current	t (V) DC Voltage	Cell Working Temp	Total Water Consumption	Total Power Consumption	Cooling Water Consumption
ATH-5S	5	2.5	100.00%	250	100	< 80°C	5 L/hr	27 Kw*h	4 m3/h
ATH-10S	10	5	100.00%	250	200	< 80°C	10 L/hr	52 Kw*h	6 m3/h
ATH-15S	15	8	100.00%	960	78	< 80°C	15 L/hr	78 Kw*h	10 m3/h
ATH-20S	20	10	100.00%	960	90	< 80°C	20 L/hr	105 Kw*h	12 m <mark>3/h</mark>
ATH-30S	30	15	100.00%	960	156	< 80°C	30 L/hr	155 Kw*h	12 m3/h
ATH-50S	50	25	100.00%	960	260	< 80°C	50 L/hr	260 Kw*h	18 m3/h
ATH-75S	75	38	100.00%	960	392	< 80°C	75 L/hr	382 Kw*h	18 m3/h
ATH-100S	100	50	100.00%	3000	168	< 80°C	100 L/hr	512 Kw*h	18 m3/h
ATH-150S	150	75	100.00%	3000	252	< 80°C	150 L/hr	764 Kw*h	20 m3/h
ATH-200S	200	100	100.00%	3000	334	< 80°C	200 L/hr	1012 Kw*h	20 m3/h
ATH-250S	250	125	100.00%	3000	400	< 80°C	250 L/hr	1212 Kw*h	20 m3/h
ATH-300S	300	150	100.00%	3000	501	< 80°C	300 L/hr	1515 Kw*h	25 m3/h
ATH-350S	350	175	100.00%	3000	585	< 80°C	350 L/hr	1760 Kw*h	25 m3/h
ATH-400S	400	200	100.00%	7300	700	< 80°C	400 L/hr	2115 Kw*h	25 m3/h
ATH-500S	500	250	100.00%	7300	343	< 80°C	500 L/hr	2520 Kw*h	30 m3/h
ATH-600S	600	300	100.00%	7300	390	< 80°C	600 L/hr	2860 Kw*h	30 m3/h
ATH-700S	700	350	100.00%	7300	480	< 80°C	700 L/hr	3525 Kw*h	30 m3/h
ATH-800S	800	400	100.00%	7300	550	< 80°C	800 L/hr	4040 Kw*h	40 m3/h
ATH-900S	900	450	100.00%	7300	619	< 80°C	900 L/hr	4540 Kw*h	40 m3/h
ATH-1000S	1000	500	100.00%	7300	686	< 80°C	1000 L/hr	5030 Kw*h	40 m3/h
ATH-2000S	2000	1000	100.00%	12500	722	< 80°C	2000 L/hr	9200 Kw*h	100 m3/h
ATH-3000S	3000	1500	100.00%	12500	1085	< 80°C	3000 L/hr	14000 Kw*h	100 m3/h

### HYDROGEN ENERGY APPLICATIO INDUSTRY







Chemical Hydrogenation



Hydrogen Fueling Station for Hydrogen Fuel Cell Gar or Bus



Metallurgical Industry



**Power Plant Industry** 



Hydrogen Fueling Station for Hydrogen Fuel Cell Drone



Electric Appliance Manufacture



**Glass Processing Industry** 



**Cutting Industry** 



Hydrogen Agnicultural Irrigation

### **Electrolyser CELL**



World leading technology



High efficiency/Low Consumption



Reliable Performance



Solid Quality & Performance




Less footprint



### ELECTROLYZER-CELL

• Electrolytic Cell, we apply bipolar technology, special material polar frame, non-asbestos membrane cloth and low cost electrode for electrolysis cell. our major material for electrode is nickel. H2 will be evolved on cathode side of cells and O2 will be evolved on the anodes of cells at the same time.

• H2/O2 Separator, H2 and O2 come separately into H2 separator, where they are cooled by cooling water and separated from the mixture of gas-lye. after that H2 is cooled by coil-piped cooler which is erected in the washer. final H2 flows into hydrogen drying unit for further purification. O2 process will be same as H2 process.



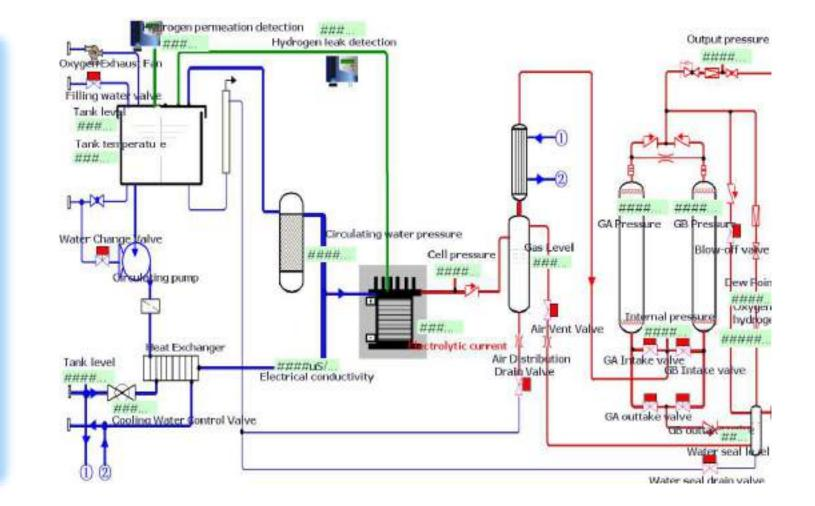
New Technology electrolyzer

# H2 Separation and Purification Unit

- Compact design w/SS frame
- SS316L pipeline
- Lye cooler SS 316L applied
- ASME, PED standard available
- Separation and purification Skid with SS material



- Three tower design
- Zero consumption of regeneration



### **Dry unit**







